

Technical Assistance for Turkey in Horizon 2020 Phase-II

EuropeAid/139098/IH/SER/TR

EIC Accelerator Overview & Turkey in H2020/HE Project

PWC-8

Odysseas Spyroglou, KE2

Photo by Christian Lue on Unsplash



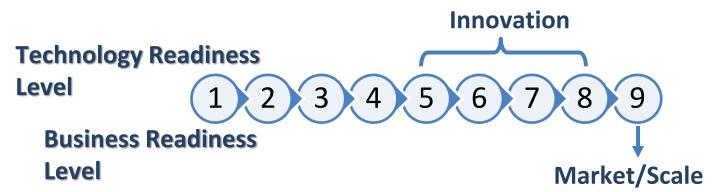








Development | Stages, Team



Work Packages			
≥3 WPs for Innovation		≥2 WPs for Market/Scale up	
Tasks	Deliverables	Tasks	Deliverables
Milestones		Miles	tones

















Workplan



Workplan



Please note that if you click on the 'Re-generate' button, the current content will be overwritten based on your technology to be developed.

Edit your workplan. The work plan is a kind of "storytelling" presenting the logical sequence of your work packages leading to the major deliverables of your project. *

feature socio-technical workshops knowledge to be developed feature data collection and AI technology to be developed

This workplan is generated from your technologies to be developed. These technologies are 117/10000 gathered together following their thematic. You are totally free to edit it but remember that it should include the different technology developments you will do. A Gantt chart of your workpackages will be automatically generated in the next steps.

Validate my Workplan









Work packages



Describe the workpackages of your solution

In this step, you will create the workpackages for your project and then assign the features you have described above to them. The aim here is to ensure consistency between the functions/use cases you envisage to meet the needs of the market and the technical features you will develop. In other words, avoid developing technical features that nobody expects!

In line with EIC specifications, it is compulsory to have at least:

- One workpackage for technology development, one workpackage for market activities and one for management to develop your innovation activities.
- One workpackage for market activities and one for management to develop your market/scale-up activities (TRL 9).

Depending on their nature, costs declared for TRL9 onwards can be declared either in the TRL9 workpackages within the Development part of the Design Module, or in exploitation costs within the Go To Market part of the Design Module. For instance, all costs related to the development of a product, service or process can be included in TRL9 workpackages within Development part of the Design Module. Other costs can be declared in the exploitation costs within the Go to Market part of the Design Module. Please however ensure that you declare these cost only once.



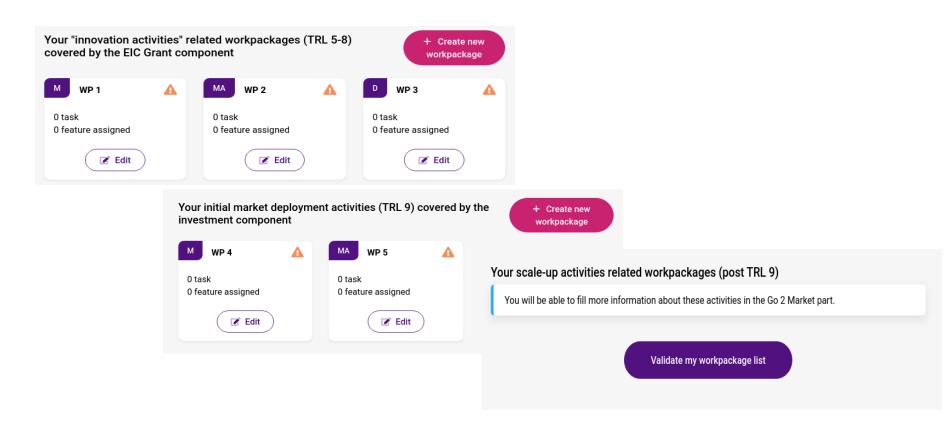






Work packages













For each Work package



1. Workpackage information	
Assignment to features 3. Deliverables	
4. Budget	
Name of the workpackage *	
WP 1	
Type of the workpackage	4/100
Management	~
Objectives of the workpackage *	
Start Month *	0/500
End Month *	

lt l	ooks like you did not create a task for this
wc	rkpackage yet.

Name of the task *		
Targeted TRL *	0/100	
TRL 8	~	
Task description *		
Development level *	0/1000	
	~	
Effect(s) on Solution *		
	0/1000	









For each Work package



2. Assignment to features	3. Deliverables	
4. Budget		
Create Workpackages to which features will be attached to achieve them. Then assign the previously identified features to these Workpackages. Why? Simply to demonstrate the perfect alignment of your Workpackages with the expected features.		
Name of the workpackage		
WP 1		
Objectives of the workpackage		
none		
Assign your workpackage to yo	ur features	
Use case 1 Organizational cybersecurity	awareness	
Feature 1 - Socio-techni	cal cybersecurity workshop	
Feature 2 - Data collection and Al		
Feature 3 - Automated translation		
Feature 4 - Cybersecurit	y visualization for awarene	

Z. Assignment to reatures 3.1	Deliverables
4. Budget	
unnamed	
Please note that you should have per task.	e one final deliverable
Name *	
Nature *	0/100
	~
Dissemination Level *	
	~
Type *	
	~
Delivery month *	

4. Budg	get
Select yo	ur task
unname	ed
Total: 0 €	- 1 type of cost
autom costs	o not need to declare overheads, they are natically calculated by the EIC (25% of the direct minus subcontracting) to define its financial bution.
	Type of cost *
	·
	Amount (€) *
•	0
	Description *
	h
	0/1000
+ Ad	ld a new budget line









Milestones



Declare the milestones of your project

Milestones are checkpoints produced at a specific point in a task while deliverables are tasks results such as reports, studies, tests, etc. While milestones can sometimes correspond to the completion of a deliverable, the two are not necessarily linked. It is not necessary to have a milestone for every deliverable. However, the most important deliverables can be good indications of where you want to place milestones.

EIC Mandatory Milestones

These milestones are mandatory and correspond to the achievement of TRL levels during the project. It has been automatically generated following your task declaration in the previous step. However, you are totally free to edit them.

MM 8

Achievement: TRL 8 Expected Month: 0



MM 9

Achievement: TRL 9 Expected Month: 0

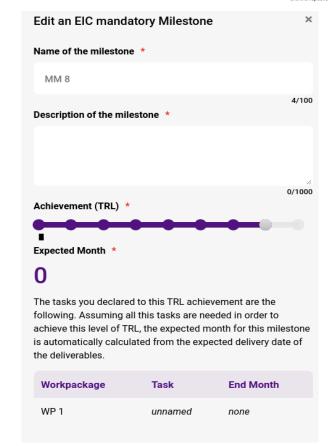


Custom milestones

+ Create a new custom milestone

You are free to add custom milestones that do no correspond to any achievement in the TRL scale.

It looks like you haven't created a custom milestone yet.





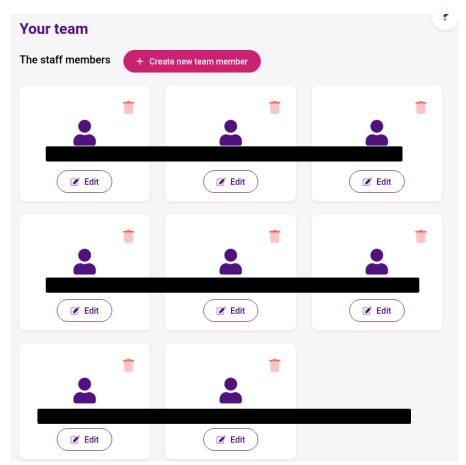






Team





Edit a team member	×
Position *	
Business Officer	*
Domains of expertise *	
 × socio-technical systems analysis × Business development 	
Workpackages on which this person will work on *	
WP 1	
☐ WP 2	
☐ WP 3	
WP 4	
WP 5	
Is this team member a shareholder? If not, type 0%, if define how many share(s) he/she owns: *	yes,
0 %	









Team



What is the company's and/or founder's track record? *	
Highlight relevant achievements and experience of your staff members. *	
What is your ability to scale up? * •	
Technical/business experience of the team, including management capacity to lead a growing team. *	
To which extend does your team fit in your project? *	
Do you have the team you need to implement the action? If not, what competencies/skills are missing and how will you acquire them? *	S
Are there any workforce's skills related issues that could compromise the ability of a project partner to exploit the innovation? (If Yes, please comment) *	D
How do you plan to ensure gender balance among the member of your team, including executive positions? (CEO, CTO, CMO, CFO,) *	
0/1000	; 0



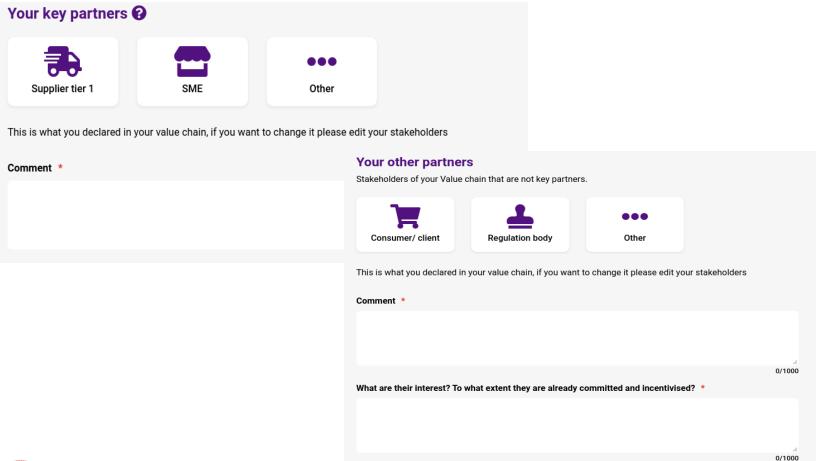






Partners














Partners







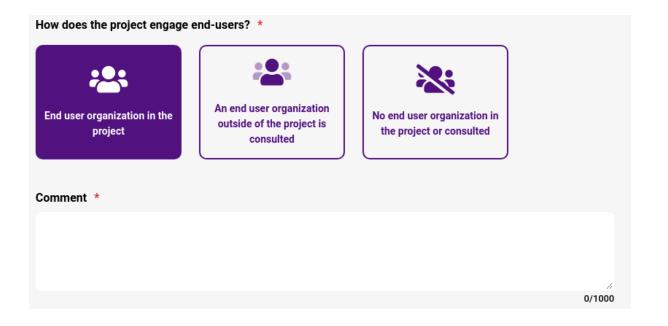






Users













Connect Partners with WPs



Choose a workpackage and identify the name(s) of the partner(s) you are engaging/associating with your project (they are typically 'end users/customers' but not 'beneficiaries/contractors' to the project)		
WP 1	WP 2	
WP 3	WP 4	
WP 5		
WP 1 Objectives none Your partners for this workpackage. Please indicate + Add partner	e the official name of the partner.	
Validat	e my team	











DEVELOPMENT - Now it is your turn!

As a table group, consider the 'SUPERPATCH' Pitch Deck and give your views on:

- Positive/negative points on DEVELOPMENT (Implementation)
- What could be done better?
- What is missing on Development?
- ...and finally
- How you would respond or have responded to these points when preparing your bid?
- Your pack contains the Pitch Deck and notes pages.











Q&A

Time to ask your questions!



